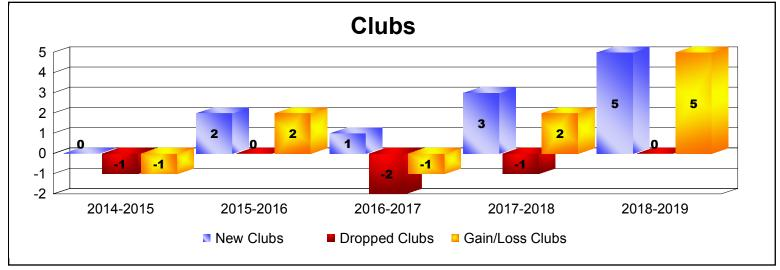
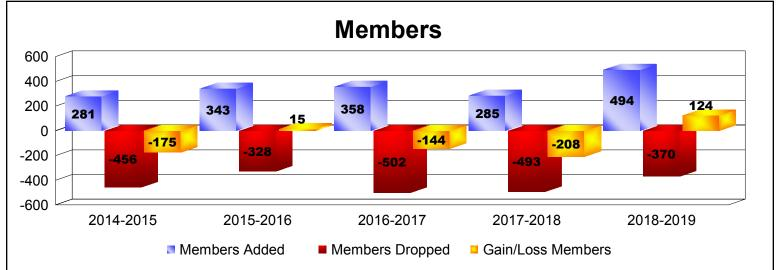
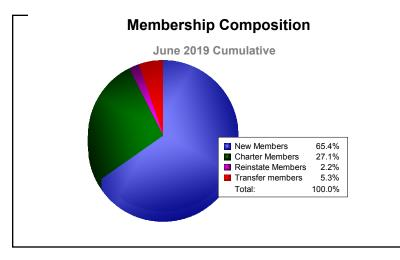
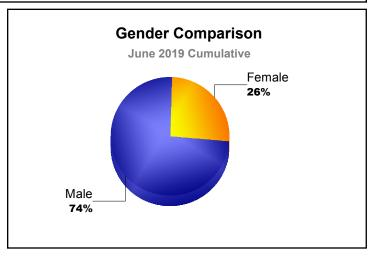
District 108 YB As of June 2019 Cumulative

Year	New Clubs	Dropped Clubs	Gain/ Loss Clubs	New Members	Charter Members	Reinstate Members	Transfer Members	Total Member Added	Total Members Dropped	Gain/ Loss Members
2014-2015	0	-1	-1	248	2	13	18	281	-456	-175
2015-2016	2	0	2	263	51	11	18	343	-328	15
2016-2017	1	-2	-1	294	22	16	26	358	-502	-144
2017-2018	3	-1	2	180	74	9	22	285	-493	-208
2018-2019	5	0	5	323	134	11	26	494	-370	124
Average	2	-1	1	262	57	12	22	352	-430	-78









MBR0065 Page 1 of 1 10/3/2019 3:08:15PM